
Discover the difference



PEAR TREE FIELDS 2B









St. Modwen Homes is the housebuilding division of St. Modwen, expert developer and regeneration specialist.

Our core business purpose is: Changing places. Creating better futures. With over 30 years' experience, we know all about transforming the landscape and creating new communities.

We lead the way in delivering quality places to live and work that enhance spaces and create opportunities for growth and shared returns. Working together with our partners, our aim is to deliver a lasting legacy and contribute to better futures for all.

St. Modwen doesn't just build homes, business parks and warehouses, we build schools, universities, retail and leisure facilities. We turn spaces into places that allow generations of people, communities and businesses to thrive.

Being able to draw on the Group's extensive knowledge and expertise in such a wide range of areas means that St. Modwen Homes can build not just superb new homes but create great and lasting new communities too.






Whether you are looking for your first home or are moving up the property ladder, St. Modwen Homes build an exciting range of properties in a wide range of locations throughout the country.

We offer an extensive selection of house buying initiatives and incentives to help you buy your dream home and our dedicated sales team are here to help you at every step along the way.

St. Modwen Homes are committed to providing a first class service and our sales consultants are always on hand to answer your questions, whether that's regarding details about your chosen home, obtaining a mortgage or arranging a completion date. Our customer service continues once you've moved into your new home too.

We take our environmental responsibility very seriously and employ environmentally friendly building techniques and sustainable materials wherever we can. Our sites are developed with respect and care for the local community, for our workers and for the existing landscape.

St. Modwen Homes have won many awards, both from the industry and from our customers. These awards mean a lot to us, but building homes people love and being a good neighbour mean even more.



DEVELOPMENT LAYOUT



FOUR BEDROOM HOME **PEAR TREE FIELDS** 1,752 sq. ft. WORCESTER

THE **MAYNE**

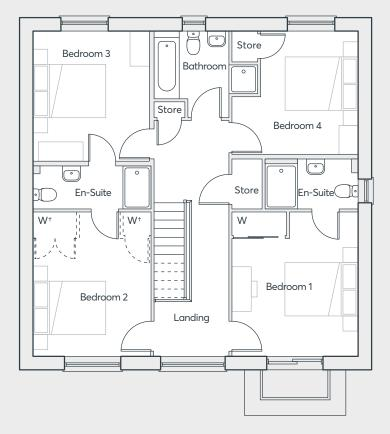
- Large open plan living room and kitchen/ dining/family room with Bi-folding doors to the rear garden
- Separate downstairs study or playroom
- Laundry room with access to the rear garden
- Downstairs cloakroom
- Master bedroom with en-suite, built in wardrobe and balcony
- Shared en-suite to bedrooms two and three
- Family bathroom with bath and walk-in shower
- Full gas fired central heating
- Double glazing and high-performance insulation throughout
- 10 year New Home warranty
- PV Solar Panels to roof*

* PV positions are indicative. Please refer to the PV layout. Available on selected plots. Please refer to working drawings

for exact locations.



Kitchen/Dining/ Family Room Cloaks Store Hall Living Room



† Optional wardrobe ** Optional wall

GROUND FLOOR

FIRST FLOOR

PEAR TREE FIELDS

WORCESTER

FOUR BEDROOM HOME

1,752 sq. ft.

THE MAYNE

Kitchen/Dining/Family Room		
	9.08m × 3.94m	29'9" × 12'11"
Living Room	4.99m × 3.53m	16'4" × 11'7"
Study	3.28m × 3.13m	10'9" × 10'3"
Laundry	2.51m × 1.77m	8'3" × 5'10"
Bedroom 1	3.53m × 4.01m	11'7" × 13'2"
En-suite	2.61m × 1.40m	8'7" × 4'7"
Bedroom 2	3.28m × 4.01m	10'9" × 13'2"
Bedroom 3	3.26m × 3.66m	10'8" × 12'0"
Bedroom 4	2.74m × 3.46m	9'0" × 11'4"
En-suite	3.28m × 1.2m	10'9" × 3'11"
Bathroom	2.89m × 2.44m	9'6" × 8'0"



FOUR BEDROOM HOME PEAR TREE FIELDS 1,454 sq. ft. WORCESTER

THE GARNET

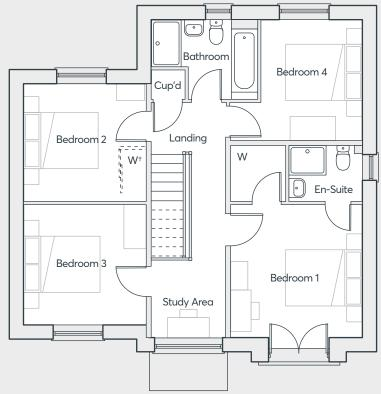
- Open plan dining/kitchen with integrated appliances and French doors to the garden
- Dual aspect living room with French doors to the rear garden
- Additional family room
- Downstairs cloakroom
- Laundry room with access to the rear garden
- Master bedroom with en-suite, walk-in wardrobe and Juliet balcony.
- Optional fitted wardrobe in the second bedroom
- Family bathroom with bath and walk-in shower
- Study area to first floor
- Full gas fired central heating
- Double glazing and high-performance insulation throughout
- 10 year New Home warranty
- PV Solar Panels to roof*

*PV positions are indicative. Please refer to the PV layout. Available on selected plots. Please refer to working drawings for exact locations.

Side windows are applicable on certain plots only.



Kitchen/Dining Room Bedroom 2 Store Laundry Cloaks Living Room Bedroom 3 Family Room Hall



† Optional wardrobe

GROUND FLOOR

FIRST FLOOR

PEAR TREE FIELDS

WORCESTER

FOUR BEDROOM HOME

1,454 sq. ft.

THE GARNET

Living Room	3.23m × 6.38m	10'7" × 20'11"
Family Room	3.56m × 3.07m	11'8" × 10'1"
Kitchen	3.40m × 3.60m	11'2" × 11'10"
Dining	3.40m × 2.05m	11'2" × 6'9"
Laundry Room	1.69m × 2.16m	5'6" × 7'1"
Cloakroom	1.69m × 1.31m	5'6" × 4'4"
Bedroom 1	3.48m × 3.53m	11'5" × 11'7"
En-suite	1.51m × 1.95m	4'11" × 6'5"
Bedroom 2	3.29m × 3.08m	10'9" × 10'1"
Bedroom 3	3.26m × 3.21m	10'8" × 10'6"
Bedroom 4	3.16m × 3.51m	10'5" × 11'6"
Bathroom	2.82m × 2.10m	9'3" × 6'11"
Wardrobe	1.51m × 1.47m	4'11" × 4'10"



FOUR BEDROOM HOME PEAR TREE FIELDS WORCESTER

THE **BOSCO**

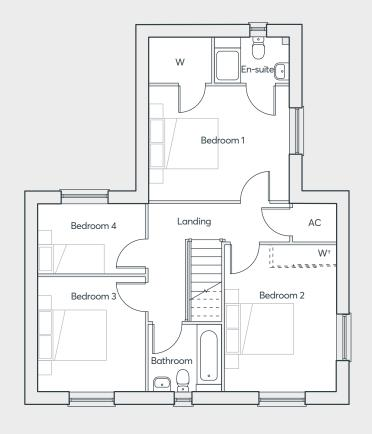
- Dual aspect living room with French doors to the rear garden
- Additional family room/study
- Kitchen/dining room with bi-fold doors to the rear garden
- Laundry room off the kitchen
- Master bedroom with en-suite and walk-in wardrobe
- Full gas fired central heating
- Double glazing and high performance insulation throughout
- 10 year New Home warranty
- PV Solar Panels to roof*

* PV positions are indicative. Please refer to the PV layout. Available on selected plots. Please refer to working drawings for exact locations.

1,370 sq. ft.



Kitchen / Dining Cloaks Store Store Family Room/ Study



GROUND FLOOR

FIRST FLOOR

PEAR TREE FIELDS

WORCESTER

FOUR BEDROOM HOME

1,370 sq. ft.

THE BOSCO

Living Room	5.36m × 3.00m	17'7" × 9'10"
Kitchen/Dining	4.64m × 4.01m	15'3" × 13'2"
Family Room/Stu	ıdy	
	3.67m × 3.17m	12'1" × 10'5"
Laundry	1.60m × 3.17m	5′3″ × 10′5″
WC	1.60m ×0.85m	5'3" × 2'10"
Bedroom 1	3.25m × 4.01m	10'8" × 13'2"
En-Suite	1.30m × 2.12m	4'3" × 7'0"
Bedroom 2	4.15m × 3.15m	13'7" × 10'4"
Bedroom 3	3.27m × 3.06m	6'7" × 10'1"
Bedroom 4	2.00m × 3.06m	6'7" × 10'1"
Bathroom	1.93m × 2.07m	6'4" × 6'10"



FOUR BEDROOM HOME **PEAR TREE FIELDS** WORCESTER

THE **BARLOW**

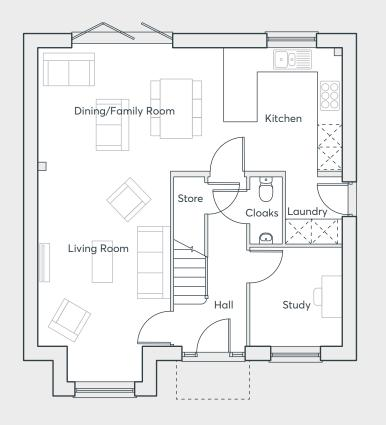
- Open plan dining/family/living room and kitchen with integrated appliances and bi-fold doors to the rear garden
- Study or playroom
- Downstairs cloakroom
- Laundry room with access to rear garden
- Master bedroom with en-suite and walk-in wardrobe
- Family bathroom with bath and walk-in shower
- Full gas fired central heating
- Double glazing and high performance insulation throughout
- 10 year New Home warranty
- PV Solar Panels to roof*

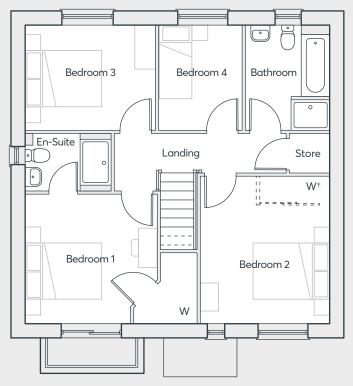
*PV positions are indicative. Please refer to the PV layout. Available on selected plots. Please refer to working drawings for exact locations.

Side windows are applicable on certain plots only.

1,362 sq. ft.







GROUND FLOOR

FIRST FLOOR

† Optional wardrobe

FOUR BEDROOM HOME

1,362 sq. ft.

PEAR TREE FIELDS

WORCESTER

THE BARLOW

Living Room	4.65m × 3.50m	15'3" × 11'6"
Kitchen/Dining	8.06m × 3.28m	26'6" × 10'9"
Study	2.45m × 2.64m	8'0" × 8'8"
Laundry Room	1.78m × 1.50m	5'10" × 4'11"
Cloakroom	0.85m × 1.78m	2'9" × 5'10"
Bedroom 1	3.50m × 3.45m	11'6" × 11'4"
En-suite	1.51m × 2.29m	5′0″ × 7′6″
Bedroom 2	3.42m × 3.91m	11'3" × 12'10"
Bedroom 3	3.45m × 2.76m	11'4" × 9'1"
Bedroom 4	2.21m × 2.76m	7′3″ × 9′1″
Bathroom	2.24m × 2.79m	7'4" × 9'2"



FOUR **BEDROOM** HOME **PEAR TREE FIELDS**

THE **PARIS**

- Three storey home
- Kitchen/dining room with French doors to the garden
- Separate living room
- Master bedroom with Juliet balcony, fitted wardrobes and en-suite
- Additional bedroom, study and bathroom to the first floor
- Two further bedrooms and a bathroom on the second floor
- Full gas fired central heating
- Double glazing and high performance insulation throughout
- 10 year New Home warranty
- PV Solar Panels to roof*

*PV positions are indicative. Please refer to the PV layout. Available on selected plots. Please refer to working drawings for exact locations.

Side windows are applicable on certain plots only.

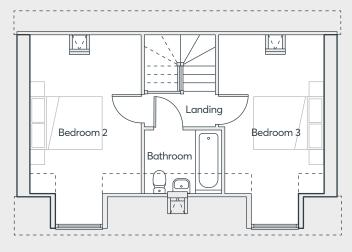
WORCESTER

1,371 sq. ft.









SECOND FLOOR

† Optional wardrobe

PEAR TREE FIELDS

WORCESTER

FOUR BEDROOM HOME

1,371 sq. ft.

THE PARIS

Living Room	5.25m × 3.07m	17'3" × 10'1"
Dining Room	2.15m × 2.77m	7'1" × 9'1"
Kitchen	3.10m × 2.77m	10'2" × 9'1"
WC	1.75m × 1.04m	5'9" × 3'5"
Utility	1.56m × 0.75m	5′1" × 2′6"
Bedroom 1	3.74m × 2.83m	12'3" × 9'3"
En-suite	1.42m × 2.83m	4'8" × 9'3"
Study	2.11m × 2.14m	6′11″ × 7′0″
Bedroom 2	4.86m × 3.13m	15′11" × 10′3"
Bedroom 3	4.86m × 2.83m	15′11″ × 9′3″
Bedroom 4	3.05m × 3.13m	10'0" × 10'3"
Bathroom 1	1.90m × 2.16m	6′3″ × 7′1″
Bathroom 2	1.80m × 2.15m	5′11″ × 7′1″



FOUR BEDROOM HOME PEAR TREE FIELDS 1,206 sq. ft. WORCESTER

THE **BECKET**

- Kitchen/dining room with French doors to the garden
- Separate laundry room and cloakroom off the kitchen
- Large lounge opening onto a dining area
- Master bedroom with built in wardrobe, dressing area and en-suite spanning the entire top floor
- Three bedrooms and family bathroom on first floor
- Full gas fired central heating
- Double glazing and high performance insulation throughout
- 10 year New Home warranty
- PV Solar Panels to roof*

*PV positions are indicative. Please refer to the PV layout. Available on selected plots. Please refer to working drawings for exact locations.



Laundry Dining Kitchen Store Living Room Hall





GROUND FLOOR

FIRST FLOOR

SECOND FLOOR

FOUR BEDROOM HOME

1,206 sq. ft.

THE BECKET

Living Room	5.09m × 3.82m	16'8" × 12'6"
Kitchen	3.22m × 2.77m	10'7" × 9'1"
Dining	3.22m × 1.99m	10'7" × 6'6"
Laundry	1.81m × 1.83m	5'11" × 6'0"
WC	1.05m × 1.83m	3'5" × 6'0"
Bedroom 1	6.45m × 3.69m	21'2" × 12'1"
Bedroom 2	4.31m × 2.65m	14'2" × 8'8"
Bedroom 3	3.97m × 2.65m	13'0" × 8'8"
Bedroom 4	3.22m × 2.02m	10'7" × 6'8"
Bathroom	1.91m × 2.02m	6'3" × 6'8"
En-Suite	1.69m × 2.50m	5′7" × 8′3"

Computer generated images are indicative only. External finishes, materials, layouts, window positions and styles may vary. Room sizes are taken to the widest point in each room wall to wall and a tolerance of +/- 5% is allowed. The floor plans are for guidance only and may be subject to change and properties may be "handed" or mirror images of the plans shown. Please check with our Sales Consultant or Selling Agent. SMP 81787/March 2024



PEAR TREE FIELDS

WORCESTER

FOUR BEDROOM HOME PEAR TREE FIELDS 1,136 sq. ft. WORCESTER

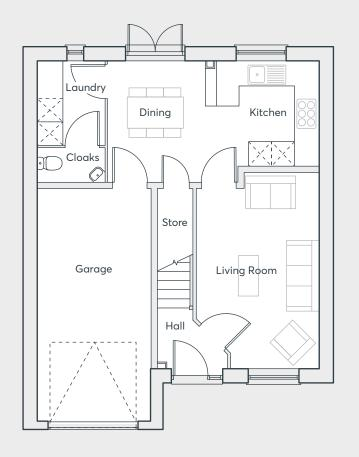
THE HANNINGTON

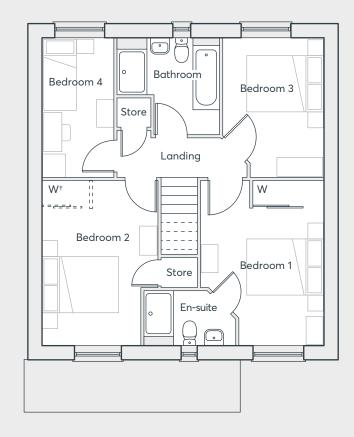
- Kitchen/dining room with French doors to the garden
- Downstairs cloakroom and laundry room off the kitchen
- Family bathroom with bath and walk-in shower
- Master bedroom with en-suite and built-in wardrobe
- Integral garage with access into kitchen/ dining room
- Full gas fired central heating
- Double glazing and high-performance insulation throughout
- 10 year New Home warranty
- PV Solar Panels to roof*

*PV positions are indicative. Please refer to the PV layout. Available on selected plots. Please refer to working drawings for exact locations.

Side windows are applicable on certain plots only.







GROUND FLOOR

FIRST FLOOR

PEAR TREE FIELDS

WORCESTER

FOUR BEDROOM HOME

1,136 sq. ft.

THE HANNINGTON

Dining	3.20m × 2.61m	10'6" × 8'7"
Kitchen	2.77m × 3.01m	9'1" × 9'11"
Living	5.21m × 3.28m	17'1" × 10'9"
Utility	2.21m × 1.74m	7'3" × 5'8"
Cloakroom	0.90m × 1.74m	2'11" × 5'8"
Garage	6.15m × 3.00m	20'2" × 9'10"
Bedroom 1	4.33m × 3.28m	14'3" × 10'9"
Bedroom 2	4.33m × 3.06m	14'3" × 10'0"
Bedroom 3	3.70m × 3.68m	12'2" × 8'9"
Bedroom 4	3.70m × 1.88m	12'2" × 6'2"
En-suite	1.40m × 2.42m	4'7" × 7'11"
Bathroom	2.56m × 2.72m	8′5″ × 8′11″



THREE BEDROOM HOME **PEAR TREE FIELDS**

THE **EDWENA**

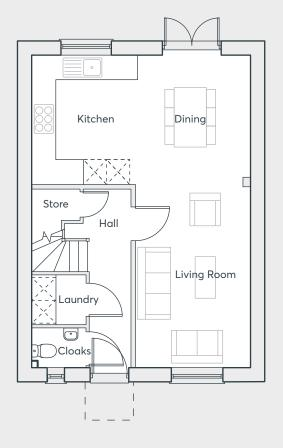
- Open plan kitchen/dining room/living with integrated appliances and French doors to the garden
- Downstairs cloakroom
- Laundry cupboard off the hallway
- Under stairs storage cupboard
- Master bedroom with built-in wardrobes and en-suite
- Fully fitted family bathroom
- Full gas fired central heating
- Double glazing and high performance insulation throughout
- 10 year New Home warranty
- PV Solar Panels to roof*

*PV positions are indicative. Please refer to the PV layout. Available on selected plots. Please refer to working drawings for exact locations.

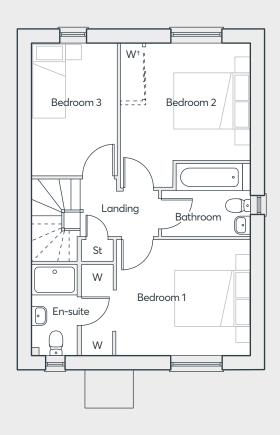
WORCESTER

1,021 sq. ft.









FIRST FLOOR

† Optional wardrobe

THREE BEDROOM HOME

1,021 sq. ft.

PEAR TREE FIELDS

WORCESTER

THE **EDWENA**

Living Room	3.13m × 4.85m	10'3" × 15'11"
Kitchen/Dining	5.81m × 3.43m	19'1" × 11'3"
Laundry	1.45m × 1.30m	4'9" × 4'3"
Cloakroom	1.45m × 1.05m	4'9" × 3'5"
Bedroom 1	4.52m × 2.42m	14'10" × 10'11"
En-Suite	2.44m × 1.20m	8'0" × 3'11"
Bedroom 2	3.10m × 3.48m	10'2" × 9'2"
Bedroom 3	3.50m × 2.28m	11'6" × 7'6"
Bathroom	2.37m × 1.94m	7'9" × 6'4"



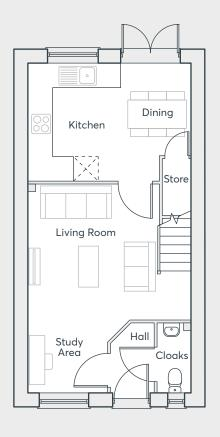
THREE BEDROOM HOME PEAR TREE FIELDS 823 sq. ft. WORCESTER

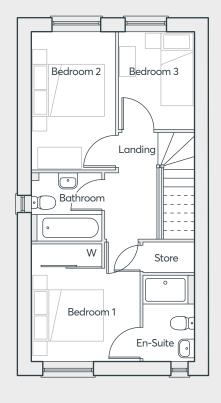
THE MIRIN V1

- Kitchen/dining room with French doors to the rear garden
- Living room with study area to front
- Downstairs cloakroom
- Understairs storage cupboard
- Master bedroom with en-suite and built-in wardrobe
- Fully fitted family bathroom
- Full gas fired central heating
- Double glazing and high performance insulation throughout
- 10 year New Home warranty
- PV Solar Panels to roof*

*PV positions are indicative. Please refer to the PV layout. Available on selected plots. Please refer to working drawings for exact locations.







GROUND FLOOR

FIRST FLOOR

Layout representative of plots 183, 184, 189, 190

ayout representative of plots 183, 184, 189, 190

THREE BEDROOM HOME

823 sq. ft.

THE MIRIN V1

Dining	3.14m × 1.89m	10'4" × 6'2"
Kitchen	3.17m × 2.44m	10'4" × 8'1"
Living Room	5.57m × 4.35m	18'3" × 14'3"
Cloakroom	1.87m × 0.90m	5′11" × 6′2"
Bedroom 1	3.14m × 2.88m	10'4" × 9'5"
Bedroom 2	3.66m × 2.24m	12'0" × 7'4"
Bedroom 3	2.59m × 2.02m	8'6" × 6'8"
Bathroom	1.80m × 1.87m	12'0" × 8'3"
En-suite	2.30m × 1.38m	7'7" × 4'6"

Computer generated images are indicative only. External finishes, materials, layouts, window positions and styles may vary. Room sizes are taken to the widest point in each room wall to wall and a tolerance of +/- 5% is allowed. The floor plans are for guidance only and may be subject to change and properties may be "handed" or mirror images of the plans shown. Please check with our Sales Consultant or Selling Agent. SMP 81787/March 2024





WORCESTER

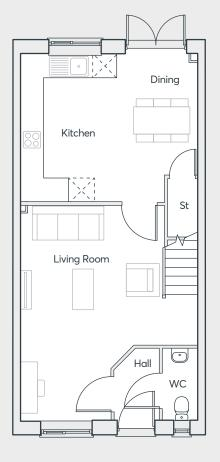
THREE BEDROOM HOME PEAR TREE FIELDS 933 sq. ft. WORCESTER

THE MIRIN V2

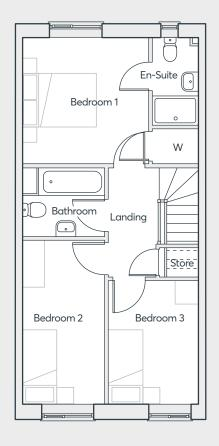
- Kitchen/dining room with French doors to the rear garden
- Living room with study area to front
- Downstairs cloakroom
- Understairs storage cupboard
- Master bedroom with en-suite and built-in wardrobe
- Fully fitted family bathroom
- Full gas fired central heating
- Double glazing and high performance insulation throughout
- 10 year New Home warranty
- PV Solar Panels to roof*

*PV positions are indicative. Please refer to the PV layout. Available on selected plots. Please refer to working drawings for exact locations.









FIRST FLOOR

* Plot specific window Layout representative of plots 138, 139, 245, 246, 248, 249, 250, 251.

PEAR TREE FIELDS

WORCESTER

THREE BEDROOM HOME

933 sq. ft.

THE MIRIN v2

Dining	3.81m × 2.08m	12'6" × 6'10"
Kitchen	3.81m × 2.49m	12'6" × 8'2"
Living Room	5.57m × 4.57m	18'3" × 15'0"
WC	1.87m × 0.90m	6'2" × 2'11"
Bedroom 1	3.27m × 3.29m	10'9" × 10'9"
Bedroom 2	4.24m × 2.15m	13'11" × 7'1"
Bedroom 3	3.20m × 2.34m	10'6" × 7'8"
Bathroom	1.77m × 2.15m	5′10″ × 7′1″
En-suite	2.27m × 1.20m	7′5″ × 3′11″



THREE **BEDROOM** HOME **PEAR TREE FIELDS** 934 sq. ft. WORCESTER

THEA-ELWEN

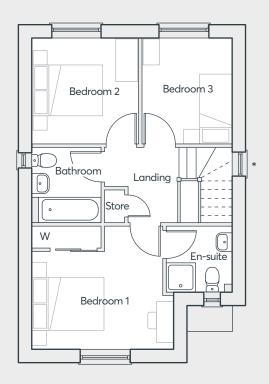
- Open plan kitchen-dining room with French doors to the rear garden
- Laundry room with access to the rear garden
- Separate living room
- Downstairs cloakroom
- Master bedroom with en-suite and built-in wardrobe
- Fully fitted family bathroom
- Full gas fired central heating
- Double glazing and high-performance insulation throughout
- 10 year New Home warranty
- PV Solar Panels to roof*

*PV positions are indicative. Please refer to the PV layout. Available on selected plots. Please refer to working drawings for exact locations.





GROUND FLOOR



FIRST FLOOR

* Plot specific window

THREE BEDROOM HOME

934 sq. ft.

PEAR TREE FIELDS

WORCESTER

THE **THEA-ELWEN**

Dining	2.84m × 2.42m	9'4" × 7'11"
Kitchen	2.84m × 3.05m	9'4" × 10'0"
Living	3.74m × 3.90m	12'3" × 12'9"
Utility	1.71m × 1.68m	5′7″ × 5′6″
Cloakroom	1.71m × 0.93m	5'7" × 3'0"
Bedroom 1	3.39m × 3.90m	11'1" × 12'9"
Bedroom 2	2.90m × 2.93m	9'6" × 9'7"
Bedroom 3	2.90m × 2.46m	9'6" × 8'1"
En-suite	1.80m × 1.80m	5'11" × 5'11"
Bathroom	2.03m × 1.90m	6'8" × 6'3"



THREE BEDROOM HOME PEAR TREE FIELDS 922 sq. ft. WORCESTER

THE KEA V1

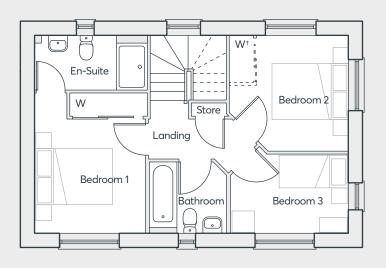
- Kitchen/dining room with French doors to the garden
- Laundry cupboard with space for washing machine and dryer
- Downstairs cloakroom
- Master bedroom with built-in wardrobe and en-suite
- Fully fitted family bathroom
- Full gas fired central heating
- Double glazing and high performance insulation throughout
- 10 year New Home warranty
- PV Solar Panels to roof*

*PV positions are indicative. Please refer to the PV layout. Available on selected plots. Please refer to working drawings for exact locations.

Side windows are applicable on certain plots only.



Dining Room Kitchen Hall



GROUND FLOOR FIRST FLOOR

 † Optional wardrobe NOTE: Please refer to plot specific house type pack for kitchen layout

PEAR TREE FIELDS
WORCESTER

THREE BEDROOM HOME 922 sq. ft. THE KEA V1

Living Room	3.20m × 5.25m	10'3" × 17'3"
Kitchen/Dining	2.81m × 5.25m	9'3" × 17'3"
Cloakroom	1.04m × 1.75m	3′5″ × 5′9″
Bedroom 1	2.79m × 3.75m	9'2" × 12'3"
En-suite	2.79m × 1.42m	9'2" × 4'8"
Bedroom 2	3.12m × 3.06m	10'3" × 10'0"
Bedroom 3	3.12m × 2.11m	10'3" × 6'11"
Bathroom	2.18m × 1.90m	7'2" × 6'3"



THREE BEDROOM HOME **PEAR TREE FIELDS** 922 sq. ft. WORCESTER

THE WEBSTER v2

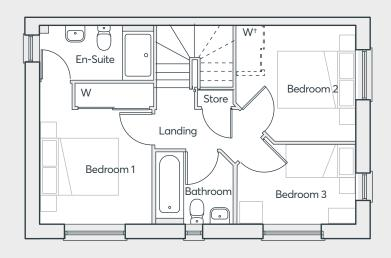
- Living room with feature bay window
- Open plan dining/kitchen with integrated appliances and French doors to the garden
- Downstairs cloakroom
- Laundry cupboard with space for washing machine and dryer
- Master bedroom with en-suite, built-in wardrobe
- Fully fitted family bathroom
- Full gas fired central heating
- Double glazing and high performance insulation throughout
- 10 year New Home warranty
- PV Solar Panels to roof*

*PV positions are indicative. Please refer to the PV layout. Available on selected plots. Please refer to working drawings for exact locations.

Side windows are applicable on certain plots only.



Dining Room/Kitchen Hall



GROUND FLOOR FIRST FLOOR

† Optional wardrobe NOTE: Please refer to plot specific house type pack for kitchen layout

PEAR TREE FIELDS
WORCESTER

THREE BEDROOM HOME

922 sq. ft.

THE WEBSTER v2

Living Room	5.20m × 3.06m	17'1" × 10'0"
Kitchen	2.94m × 2.89m	9'8" × 9'6"
Dining	2.26m × 2.89m	7′5″ × 9′6″
Cloakroom	1.59m × 0.90m	5′3″ × 3′0″
Utility	1.70m × 0.74m	5′7″ × 2′5″
WC	1.59m × 0.90m	5′3″ × 3′0″
Bedroom 1	3.69m × 2.91m	12'1" × 9'7"
En-suite	1.43m × 2.96m	4'8" × 9'8"
Bedroom 2	3.03m × 3.12m	9′11″ × 10′3″
Bedroom 3	2.08m × 3.09m	6'10" × 10'2"
Bathroom	1.88m × 2.00m	6'2" × 6'7"



THREE BEDROOM HOME PEAR TREE FIELDS

THE WEBSTER V3

- Living room with feature bay window
- Kitchen/dining room with French doors to the garden
- Laundry cupboard with space for a washing machine and dryer
- Downstairs cloakroom
- Master bedroom with built-in wardrobe and en-suite
- Fully fitted family bathroom
- Full gas fired central heating
- Double glazing and highp erformance insulation throughout
- 10 year New Home warranty
- PV Solar Panels to roof*

*PV positions are indicative. Please refer to the PV layout. Available on selected plots. Please refer to working drawings for exact locations.

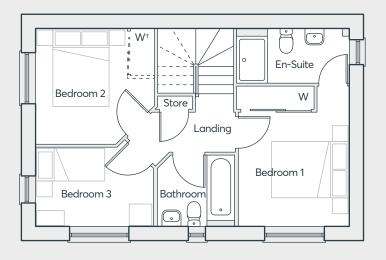
Side windows are applicable on certain plots only.

WORCESTER

922 sq. ft.



Laundry Dining Room/ Living Room Cloaks Kitchen Hall



GROUND FLOOR FIRST FLOOR

† Optional wardrobe

NOTE: Please refer to plot specific house type pack for kitchen layout

THREE BEDROOM HOME

922 sq. ft.

THE **WEBSTER** V3

Living Room	5.20m × 3.06m	17'1" × 10'0"
Kitchen	2.94m × 2.89m	9'8" × 9'6"
Dining	2.26m × 2.89m	7′5″ × 9′6″
Cloakroom	1.59m × 0.90m	5'3" × 3'0"
Utility	1.70m × 0.74m	5′7″ × 2′5″
WC	1.59m × 0.90m	5'3" × 3'0"
Bedroom 1	3.69m × 2.91m	12'1" × 9'7"
En-suite	1.43m × 2.96m	4'8" × 9'8"
Bedroom 2	3.03m × 3.12m	9'11" × 10'3"
Bedroom 3	2.08m × 3.09m	6′10" × 10′2"
Bathroom	1.88m × 2.00m	6'2" × 6'7"

Computer generated images are indicative only. External finishes, materials, layouts, window positions and styles may vary. Room sizes are taken to the widest point in each room wall to wall and a tolerance of +/- 5% is allowed. The floor plans are for guidance only and may be subject to change and properties may be "handed" or mirror images of the plans shown. Please check with our Sales Consultant or Selling Agent. SMP 81787/April 2024



PEAR TREE FIELDS WORCESTER

THREE BEDROOM HOME **PEAR TREE FIELDS** 909 sq. ft. WORCESTER

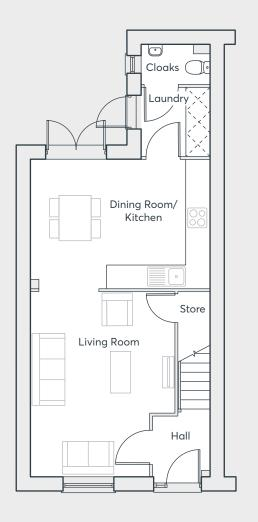
THE HOUGHTON

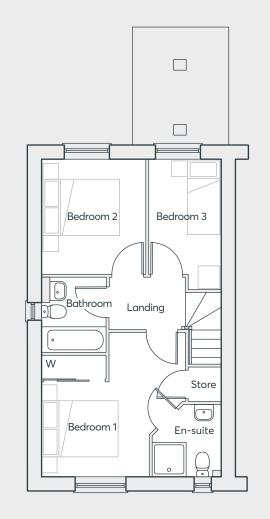
- Front facing living room
- Open plan dining/kitchen with French doors to the garden
- Laundry room and cloakroom off the kitchen
- Under stairs store
- Master bedroom with en-suite and built-in wardrobe
- Fully fitted family bathroom
- Full gas fired central heating
- Double glazing and high performance insulation throughout
- 10 year New Home warranty
- PV Solar Panels to roof*

*PV positions are indicative. Please refer to the PV layout. Available on selected plots. Please refer to working drawings for exact locations.

Side windows are applicable on certain plots only.

ST.MODWEN HOMES





GROUND FLOOR

FIRST FLOOR

PEAR TREE FIELDS

WORCESTER

THREE BEDROOM HOME

909 sq. ft.

THE HOUGHTON

Living Room	4.80m × 4.91m	15'9" × 16'1"
Kitchen/Dining	4.74m × 3.43m	15′7" × 11′3"
Laundry	1.83m × 1.80m	6'0" × 5'11"
Cloakroom	1.83m × 1.04m	6'0" × 3'5"
Bedroom 1	2.86m × 3.19m	9'5" × 10'6"
En-suite	1.80m × 1.93m	5′11" × 6′4"
Bedroom 2	2.74m × 3.13m	9'0" × 10'3"
Bedroom 3	1.92m × 3.44m	6'4" × 11'3"
Bathroom	1.70m × 1.87m	5′7" × 6′2"



TWO **BEDROOM HOME PEAR TREE FIELDS** 774 sq. ft. WORCESTER

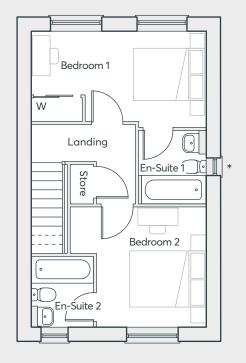
THE WILFRED V1

- Dining/living room with French doors to rear garden
- Kitchen to front
- Master bedroom with en-suite bathroom and built-in wardrobe
- Second bedroom with en-suite bathroom
- Full gas fired central heating
- Double glazing and high performance Insulation throughout
- 10 year New Home warranty
- PV Solar Panels to roof*

*PV positions are indicative. Please refer to the PV layout. Available on selected plots. Please refer to working drawings for exact locations.







GROUND FLOOR

FIRST FLOOR

PEAR TREE FIELDS

WORCESTER



774 sq. ft.

THE WILFRED V1

Dining	2.83m × 2.07m	9'3" × 6'10"
Kitchen	4.72m × 2.48m	15'6" × 8'1"
Living	2.98m × 2.56m	9'9" × 8'5"
Cloakroom	1.64m × 0.87m	5'4" × 2'10"
Bedroom 1	2.53m × 4.64m	8'4" × 15'2"
Bedroom 2	3.18m × 2.85m	10'5" × 9'4"
En-suite 1	1.90m × 1.78m	6'3" × 5'10"
En-suite 2	1.84m × 1.70m	6'0" × 5'7"





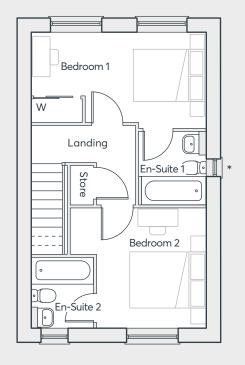
THE WILFRED V2

- Dining/living room with French doors to rear garden
- Kitchen to front
- Master bedroom with en-suite bathroom and built-in wardrobe
- Second bedroom with en-suite bathroom
- Full gas fired central heating
- Double glazing and high performance Insulation throughout
- 10 year New Home warranty
- PV Solar Panels to roof*

*PV positions are indicative. Please refer to the PV layout. Available on selected plots. Please refer to working drawings for exact locations.







GROUND FLOOR

FIRST FLOOR

PEAR TREE FIELDS

WORCESTER



774 sq. ft.

THE WILFRED v2

Dining	2.83m × 2.07m	9'3" × 6'10"
Kitchen	4.72m × 2.48m	15'6" × 8'1"
Living	2.98m × 2.56m	9'9" × 8'5"
Cloakroom	1.64m × 0.87m	5'4" × 2'10"
Bedroom 1	2.53m × 4.64m	8'4" × 15'2"
Bedroom 2	3.18m × 2.85m	10'5" × 9'4"
En-suite 1	1.90m × 1.78m	6'3" × 5'10"
En-suite 2	1.84m × 1.70m	6′0″ × 5′7″



TWO **BEDROOM HOME PEAR TREE FIELDS** 758 sq. ft. WORCESTER

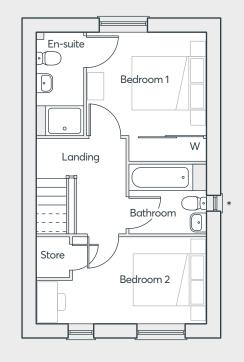
THE NINA

- Living room with French doors to the rear garden
- Kitchen/dining room
- Downstairs cloakroom
- Master bedroom with en-suite and built-in wardrobe
- Fully fitted family bathroom
- Full gas fired central heating
- Double glazing and high performance Insulation throughout
- 10 year New Home warranty
- PV Solar Panels to roof*

*PV positions are indicative. Please refer to the PV layout. Available on selected plots. Please refer to working drawings for exact locations.







GROUND FLOOR

FIRST FLOOR

PEAR TREE FIELDS

WORCESTER

TWO BEDROOM HOME

758 sq. ft.

THE NINA

Dining	1.91m × 2.46m	6'3" × 8'1"
Kitchen	2.55m × 2.46m	8'4" × 8'1"
Living room	3.24m × 4.52m	10'7" × 14'10"
Cloakroom	1.60m × 0.87m	5'3" × 2'10"
Bathroom	1.85m × 2.05m	6'1" × 6'9"
Bedroom 1	2.76m × 3.18m	6'1" × 6'9"
Bedroom 2	2.33m × 4.52m	7'8" × 14'10"
En-suite	2.76m × 1.25m	9'1" × 4'1"





THE **KEMBLE**

- Open plan kitchen/dining room with French doors to the garden
- Downstairs cloakroom
- Fully fitted family bathroom
- Master bedroom with built-in wardrobe
- Full gas fired central heating
- Double glazing and high-performance insulation throughout
- 10 year New Home warranty
- PV Solar Panels to roof*

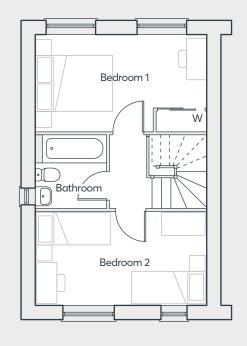
*PV positions are indicative. Please refer to the PV layout. Available on selected plots. Please refer to working drawings for exact locations.

WORCESTER

692 sq. ft.



Dining Room/Kitchen Store Living Room Cloaks



GROUND FLOOR

FIRST FLOOR

PEAR TREE FIELDS

WORCESTER

TWO BEDROOM HOME

692 sq. ft.

THE KEMBLE

Kitchen/Dining	2.55m × 2.48m	8′5″ × 8′2″
Living Room	4.47m × 2.94m	14'8" × 9'8"
Cloakroom	1.05m × 1.49m	3′5" × 4′11"
Bedroom 1	2.55m × 4.52m	8′5″ × 14′10″
Bedroom 2	2.45m × 4.52m	8'0" × 14'10"
Bathroom	1.94m × 1.91m	6'4" × 6'3"





Please speak to a member of staff if you require this brochure in an alternative format.

St. Modwen Homes, Two Devon Way, Longbridge, Birmingham, B31 2TS T: 0121 647 1000 E: sales@stmodwenhomes.co.uk

stmodwenhomes.co.uk