Discover the difference



BLYTHE FIELDS

Levison Street, Blythe Bridge, Staffordshire, ST11 9ND **Telephone: 0330 058 6205** www.stmodwenhomes.co.uk





YOUR COMMUNITY

St. Modwen Homes is the housebuilding division of St. Modwen, expert developer and regeneration specialist.

Our core business purpose is: Changing places. Creating better futures. With over 30 years' experience, we know all about transforming the landscape and creating new communities.

We lead the way in delivering quality places to live and work that enhance spaces and create opportunities for growth and shared returns. Working together with our partners, our aim is to deliver a lasting legacy and contribute to better futures for all.

St. Modwen doesn't just build homes, business parks and warehouses, we build schools, universities, retail and leisure facilities. We turn spaces into places that allow generations of people, communities and businesses to thrive.

Being able to draw on the Group's extensive knowledge and expertise in such a wide range of areas means that St. Modwen Homes can build not just superb new homes but create great and lasting new communities too.







OUR UTURE


Whether you are looking for your first home or are moving up the property ladder, St. Modwen Homes build an exciting range of properties in a wide range of locations throughout the country.

We offer an extensive selection of house buying initiatives and incentives to help you buy your dream home and our dedicated sales team are here to help you at every step along the way.

St. Modwen Homes are committed to providing a first class service and our sales consultants are always on hand to answer your questions, whether that's regarding details about your chosen home, obtaining a mortgage or arranging a completion date. Our customer service continues once you've moved into your new home too.

We take our environmental responsibility very seriously and employ environmentally friendly building techniques and sustainable materials wherever we can. Our sites are developed with respect and care for the local community, for our workers and for the existing landscape.

St. Modwen Homes have won many awards, both from the industry and from our customers. These awards mean a lot to us, but building homes people love and being a good neighbour mean even more.



DEVELOPMENT LAYOUT



Important Notice

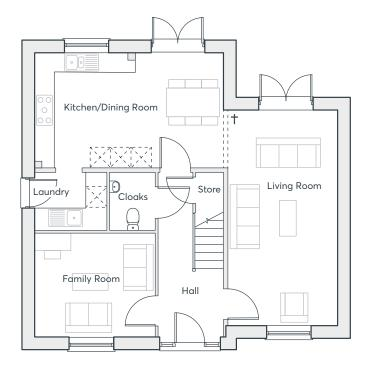
The development layout is intended for illustrative purposes only and may change, for example, in response to market demand or ground conditions. It should be treated as general guidance and cannot be relied upon as accurately describing any one of the specified matters prescribed by any order made under Property Misdescriptions act. Landscaping is indicative. Please refer to the Landscape Plan available from our Sales Consultant or Selling Agent. SMP 73771/December 2024



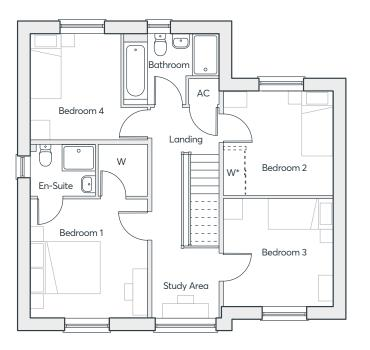
THE GARNET

- Open plan dining/kitchen with integrated appliances and French doors to the garden
- Dual aspect living room with French doors to the rear garden
- Additional family room
- Downstairs cloakroom
- Laundry room with access to the rear garden
- Master bedroom with en-suite and walk-in wardrobe
- Family bathroom with bath and walk-in shower
- Study area to first floor
- Full gas fired central heating
- Double glazing and highperformance insulation throughout
- 10 year New Home warranty





⁺Alternative wall layout



FIRST FLOOR

*Optional wardrobe at an additional cost

THE GARNET

Living Room	6.32m × 3.23m	20'9" × 10'7"
Family Room	3.04m × 3.53m	10′0″ × 11′7″
Kitchen/Dining	3.39m × 5.60m	11'1" × 18'5"
Laundry	1.68m × 2.13m	5'6" × 7'0"
Cloakroom	1.68m × 1.31m	5'6" × 4'4"
Bedroom 1	3.50m × 3.46m	11'6" × 11'4"
En-suite	1.51m × 1.92m	5'0" × 6'4"
Bedroom 2	3.05m × 3.29m	10'0" × 10'9"
Bedroom 3	3.18m × 3.26m	10'5" × 10'8"
Bedroom 4	3.13m × 3.48m	10'3" × 11'5"
Bathroom	2.08m × 2.79m	6'10" × 9'2"

Computer generated images are indicative only. External finishes, materials, layouts, window positions and styles may vary. Room sizes are taken to the widest point in each room wall to wall and a tolerance of +/-5% is allowed. The floor plans are for guidance only and may be subject to change and properties may be "handed" or mirror images of the plans shown. Please check with our Sales Consultant or Selling Agent. SMP 73771/March 2024



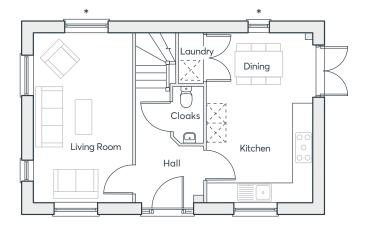
FOUR BEDROOM HOME 1,454 sq. ft.

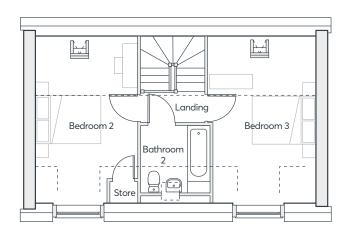


THE PARIS

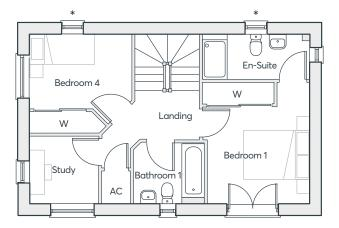
- Three storey home
- Kitchen/dining room with French doors to the garden
- Separate living room
- Master bedroom with Juliet balcony, fitted wardrobes and en-suite
- Additional bedroom, study and bathroom to the first floor
- Two further bedrooms and a bathroom on the second floor
- Full gas fired central heating
- Double glazing and highperformance insulation throughout
- 10 year New Home warranty

BLYTHE FIELDS STAFFORDSHIRE ST.MODWEN





SECOND FLOOR



FIRST FLOOR

*Plot specific window

THE PARIS

Living Room	5.20m × 3.06m	17'1" × 10'0"
Kitchen/Dining	5.20m × 3.23m	17'1" × 10'7"
Cloakroom	1.75m × 0.90m	5'9" × 3'0"
Laundry	1.55m × 0.74m	5′1″ × 2′5″
Bedroom 1	3.72m × 3.14m	12'2" × 10'4"
En-suite	1.39m × 3.29m	4'7" × 10'10"
Study	2.08m × 2.11m	6'10" × 6'11"
Bedroom 4	3.03m × 2.33m	9'11" × 7'6"
Bathroom 1	1.87m × 2.16m	6'2" × 7'1"
Bedroom 2	5.20m × 3.12m	17'1" × 10'3"
Bedroom 3	5.20m × 3.14m	17'1" × 10'4"
Bathroom 2	2.05m × 2.14m	6'9" × 7'0"

Computer generated images are indicative only. External finishes, materials, layouts, window positions and styles may vary. Room sizes are taken to the widest point in each room wall to wall and a tolerance of +/-5% is allowed. The floor plans are for guidance only and may be subject to change and properties may be "handed" or mirror images of the plans shown. Please check with our Sales Consultant or Selling Agent. SMP 73771/March 2024



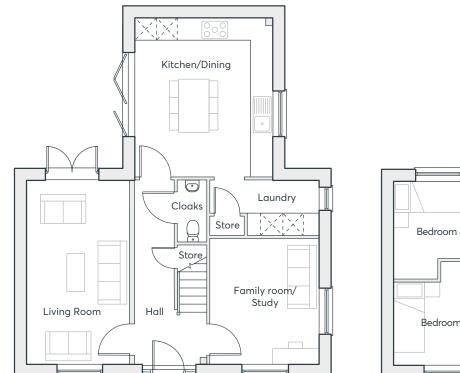


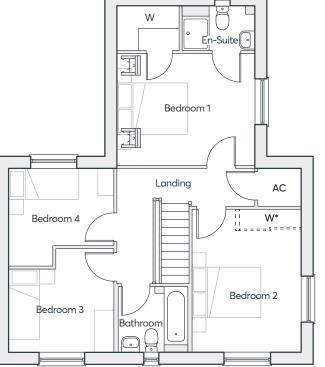


THE BOSCO

- Dual aspect living room with French doors to the rear garden
- Additional family room/study
- Kitchen/dining room with bi-fold doors to the rear garden
- Laundry room off the kitchen
- Master bedroom with en-suite and walk-in wardrobe
- Full gas fired central heating
- Double glazing and highperformance insulation throughout
- 10 year New Home warranty







FIRST FLOOR

*Optional wardrobe at an additional cost

THE BOSCO

Living Room	5.31m × 3.00m	17′5″ × 9′10″
Family Room	3.65m × 3.15m	12'0" × 10'4"
Kitchen/Dining	4.64m × 3.96m	15'3" × 13'0"
Laundry	1.58m × 3.15m	5'2" × 10'4"
Cloakroom	1.76m × 0.86m	5'9" × 2'10"
Bedroom 1	3.25m × 3.96m	10'8" × 13'0"
En-suite	1.28m × 2.10m	4'2" × 6'11"
Bedroom 2	4.15m × 3.15m	13'7" × 10'4"
Bedroom 3	3.00m × 3.04m	9'10" × 10'0"
Bedroom 4	2.82m × 3.04m	9'3" × 10'0"
Bathroom	1.90m × 2.05m	6'3" × 6'9"

Computer generated images are indicative only. External finishes, materials, layouts, window positions and styles may vary. Room sizes are taken to the widest point in each room wall to wall and a tolerance of +/-5% is allowed. The floor plans are for guidance only and may be subject to change and properties may be "handed" or mirror images of the plans shown. Please check with our Sales Consultant or Selling Agent. SMP 73771/March 2024



FOUR BEDROOM HOME 1,370 sq. ft.

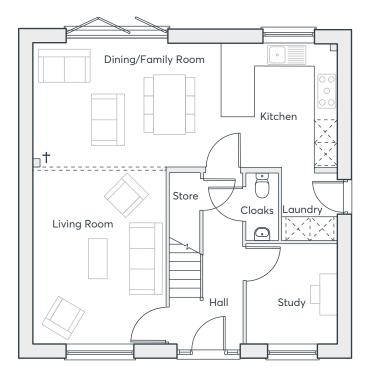


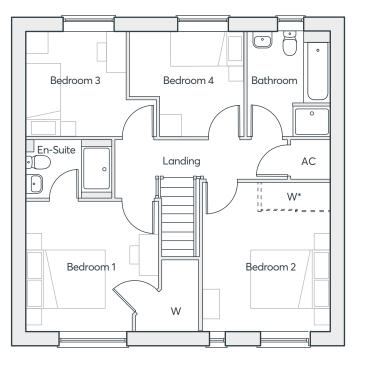
THE BARLOW

- Open plan dining/family/living room and kitchen with integrated appliances and bi-fold doors to the rear garden
- Study to ground floor
- Downstairs cloakroom
- Laundry room with access to rear garden
- Master bedroom with en-suite and walk-in wardrobe
- Family bathroom with bath and walk-in shower
- Full gas fired central heating
- Double glazing and highperformance insulation throughout
- 10 year New Home warranty

BLYTHE FIELDS STAFFORDSHIRE







⁺Alternative wall layout

FIRST FLOOR

*Optional wardrobe at an additional cost

THE BARLOW

Dining/Family	3.26m × 5.00m	10'8" × 16'5"
Kitchen	3.26m × 3.01m	10′ 8″ × 9′11″
Living	4.64m × 3.49m	15'2" × 11'5"
Study	2.63m × 2.42m	8'7" × 7'11"
Laundry	1.77m × 1.48m	5'10" × 4'10"
Cloakroom	1.77m × 0.86m	5′ 10″ × 2′10″
Bedroom 1	3.42m × 3.49m	11'3" × 11'5"
En-suite	1.52m × 2.25m	5′0″ × 7′5″
Bedroom 2	3.92m × 3.37m	12'10" × 11'1"
Bedroom 3	2.78m × 3.43m	9′1″ × 11′3″
Bedroom 4	2.78m × 3.00m	9'1" × 9'10"
Bathroom	2.78m × 2.20m	9'1" × 7'3"

Computer generated images are indicative only. External finishes, materials, layouts, window positions and styles may vary. Room sizes are taken to the widest point in each room wall to wall and a tolerance of +/-5% is allowed. The floor plans are for guidance only and may be subject to change and properties may be "handed" or mirror images of the plans shown. Please check with our Sales Consultant or Selling Agent. SMP 73771/March 2024



FOUR BEDROOM HOME 1,362 sq. ft.



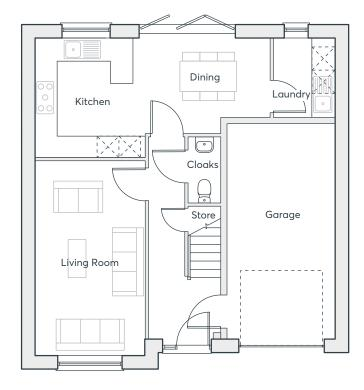
THE **CLERMONT**

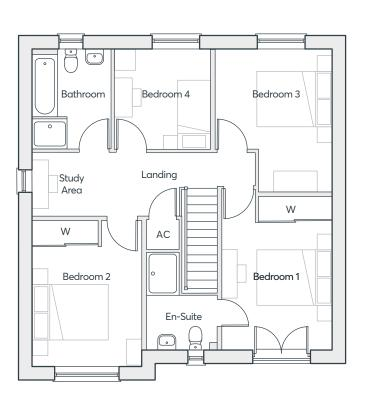
- Kitchen/dining room with integrated appliances and bi-folding doors to the garden
- Laundry room off the kitchen
- Separate living room
- Integral garage with door to the hallway
- Master bedroom with en-suite and built-in wardrobe
- Study area to first floor
- Built-in wardrobe to bedroom two
- Family bathroom with bath and walk-in shower
- Full gas fired central heating
- Double glazing and highperformance insulation throughout
- 10 year New Home warranty

HOME 1,318 sq. ft.



BLYTHE FIELDS STAFFORDSHIRE





FIRST FLOOR

THE CLERMONT

Living Room	5.40m × 3.06m	17'9" × 10'0"
Kitchen	3.31m × 3.09m	10'10" × 10'1"
Dining Room	2.19m × 3.43m	7'2" × 11'3"
Laundry	2.19m × 1.72m	7'2" × 5'8"
Cloakroom	1.84m × 0.91m	6'0" × 3'0"
Bedroom 1	4.45m × 3.10m	14'7" × 10'2"
En-suite	2.69m × 1.99m	8'10" × 6'6"
Bedroom 2	4.02m × 3.06m	13′2″ × 10′0″
Bedroom 3	3.99m × 3.26m	13'1" × 10'8"
Bedroom 4	2.79m × 2.69m	9′2″ × 8′10″
Study Area	1.79m × 2.20m	5'10" × 7'3"
Bathroom	2.76m × 2.20m	9'1" × 7'3"

Computer generated images are indicative only. External finishes, materials, layouts, window positions and styles may vary. Room sizes are taken to the widest point in each room wall to wall and a tolerance of +/-5% is allowed. The floor plans are for guidance only and may be subject to change and properties may be "handed" or mirror images of the plans shown. Please check with our Sales Consultant or Selling Agent. SMP 73771/March 2024



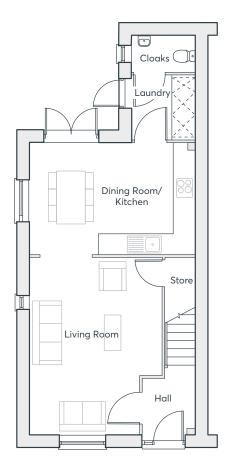
FOUR BEDROOM HOME 1,318 sq. ft.

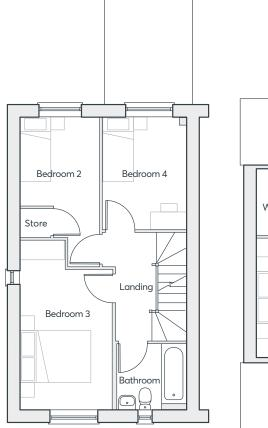


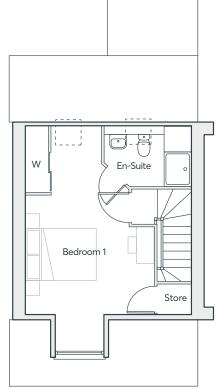
THE BECKET

- Kitchen/dining room with French doors to the garden
- Separate laundry room and cloakroom off the kitchen
- Large lounge opening onto a dining area
- Master bedroom with built in wardrobe, dressing area and en-suite spanning the entire top floor
- Three bedrooms and family bathroom on first floor
- Full gas fired central heating
- Double glazing and highperformance insulation throughout
- 10 year New Home warranty

BLYTHE FIELDS STAFFORDSHIRE ST.MODWEN HOMES







SECOND FLOOR

THE BECKET

Living Room	5.07m × 3.79m	16'7" × 12'5"
Kitchen/Dining	3.19m × 4.74m	10'6" × 15'7"
Cloakroom	1.02m × 1.83m	3'4" × 6'0"
Laundry	1.81m × 1.83m	5'11' × 6'0"
Bedroom 2	2.52m × 2.24m	8'3" × 7'4"
Bedroom3	4.83m × 2.62m	15'10" × 8'7"
Bedroom 4	3.19m × 2.40m	10'6" × 7'11"
Bathroom	1.88m × 2.00m	6'2" × 6'7"
Bedroom 1	5.51m × 3.66m	18'1" × 12'0"
En-suite	1.85m × 2.50m	6'1" × 8'3"

Computer generated images are indicative only. External finishes, materials, layouts, window positions and styles may vary. Room sizes are taken to the widest point in each room wall to wall and a tolerance of +/-5% is allowed. The floor plans are for guidance only and may be subject to change and properties may be "handed" or mirror images of the plans shown. Please check with our Sales Consultant or Selling Agent. SMP 73771/March 2024



FOUR BEDROOM HOME 1,206 sq. ft.

FIRST FLOOR

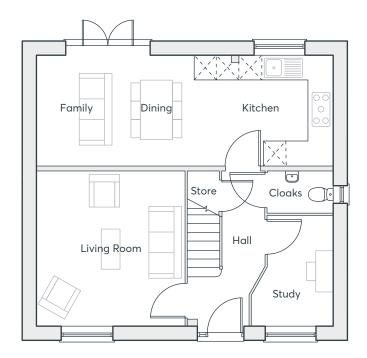


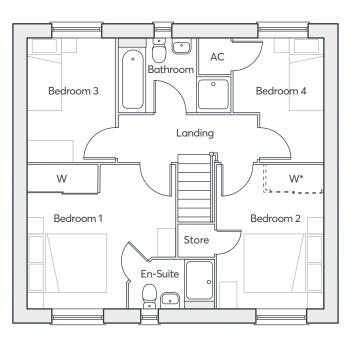
STAFFORDSHIRE

THE **CHICHESTER**

- Open plan kitchen, dining and family room with French doors onto the rear garden
- Separate study to ground floor
- Downstairs cloakroom
- Master bedroom with en-suite and built-in wardrobe
- Family bathroom with bath and walk-in shower
- Full gas fired central heating
- Double glazing and highperformance insulation throughout
- 10 year New Home warranty







FIRST FLOOR

*Optional wardrobe at an additional cost

THE CHICHESTER

Dining/Family	2.89m × 4.14m	9'6" × 13'7"
Living	4.07m × 3.89m	13'4" × 12'9"
Kitchen	2.89m × 3.65m	9'6" × 12'0"
Study	2.90m × 2.14m	9'6" × 7'0"
Cloakroom	1.09m × 1.72m	3'7" × 5'8"
Bedroom 1	3.78m × 3.89m	12'5" × 12'9"
En-suite	1.31m × 2.26m	4'4" × 7'5"
Bedroom 2	3.78m × 2.77m	12′5″ × 9′1″
Bedroom 3	3.24m × 2.30m	10'8" × 7'7"
Bedroom 4	3.24m × 2.38m	10'8" × 7'10"
Bathroom	1.87m × 2.90m	6'1" × 9'6"

Computer generated images are indicative only. External finishes, materials, layouts, window positions and styles may vary. Room sizes are taken to the widest point in each room wall to wall and a tolerance of +/-5% is allowed. The floor plans are for guidance only and may be subject to change and properties may be "handed" or mirror images of the plans shown. Please check with our Sales Consultant or Selling Agent. SMP 73771/March 2024

ST. MODWEN HOMES

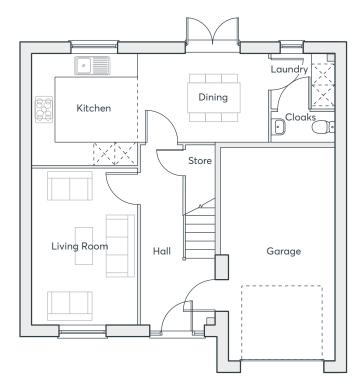
FOUR BEDROOM HOME 1,192 sq. ft.

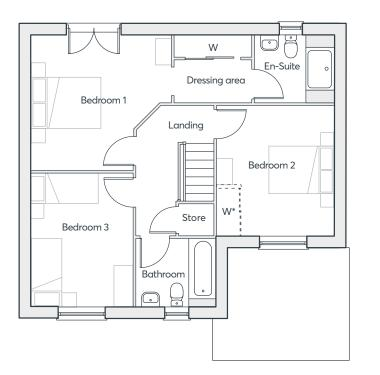


THE MOORE

- Open plan kitchen/dining room with French doors to the rear garden
- Laundry room and downstairs cloakroom off the kitchen
- Separate living room
- Master bedroom with walk-in wardrobe, dressing area and en-suite
- Integral garage with access via the hallway
- Full gas fired central heating
- Double glazing and high performance insulation throughout
- 10 year New Home warranty







FIRST FLOOR

*Optional wardrobe at an additional cost

THE MOORE

Living Room	4.43m × 2.98m	14'7" × 9'9"
Kitchen	3.15m × 3.06m	10'4" × 10'1"
Dining Area	2.48m × 3.65m	8'1" × 12'0"
Laundry	1.54m × 1.78m	5'1" × 5'10"
Cloakroom	0.85m × 1.78m	2'9" × 5'10"
Bedroom 1	3.81m × 3.96m	12'6" × 13'0"
Dressing Area	1.21m × 2.20m	4'0" × 7'3"
En-suite	1.88m × 2.24m	6'2" × 7'4"
Bedroom 2	3.68m × 3.31m	12'1" × 10'10"
Bedroom 3	3.78m × 2.88m	12'5" × 9'5"
Bathroom	1.91m × 2.24m	6'3" × 7'4"

Computer generated images are indicative only. External finishes, materials, layouts, window positions and styles may vary. Room sizes are taken to the widest point in each room wall to wall and a tolerance of +/-5% is allowed. The floor plans are for guidance only and may be subject to change and properties may be "handed" or mirror images of the plans shown. Please check with our Sales Consultant or Selling Agent. SMP 73771/March 2024



THREE BEDROOM HOME 1,154 sq. ft.



THE **EDWENA**

- Open plan kitchen/dining room/living with integrated appliances and French doors to the garden
- Downstairs cloakroom
- Laundry cupboard off the hallway
- Under stairs storage cupboard
- Master bedroom with built-in wardrobes and en-suite
- Second bedroom with built-in wardrobe
- Fully fitted family bathroom
- Full gas fired central heating
- Double glazing and highperformance insulation throughout
- 10 year New Home warranty

STAFFORDSHIRE

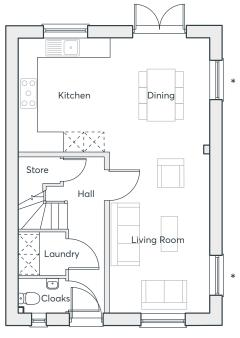


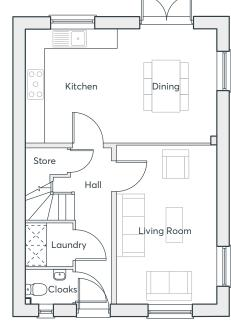
THE EDWENA

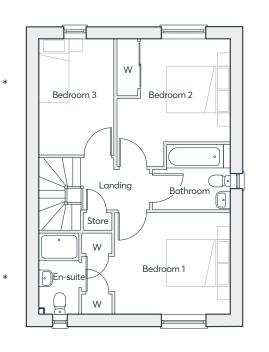
Living Room	4.83m × 3.03m	15'10" × 9'11"
Kitchen/Dining	5.77m × 3.41m	18'11" × 11'2"
Laundry	1.30m × 1.43m	4'3" × 4'8"
Cloakroom	1.03m × 1.43m	3'4" × 4' 8"
Bedroom 1	3.03m × 3.48m	9'11" × 11'5"
En-Suite	2.41m × 1.20m	7'11" × 3'11"
Bedroom 2	3.82m × 3.42m	12'6" × 11'3"
Bedroom 3	3.47m × 2.25m	11′5″ × 7′5″
Bathroom	1.95m × 1.93m	6'5" × 6'4"

Computer generated images are indicative only. External finishes, materials, layouts, window positions and styles may vary. Room sizes are taken to the widest point in each room wall to wall and a tolerance of +/-5% is allowed. The floor plans are for guidance only and may be subject to change and properties may be "handed" or mirror images of the plans shown. Please check with our Sales Consultant or Selling Agent. SMP 73771/March 2024









THREE

HOME

1,021 sq. ft.

BEDROOM

GROUND FLOOR

GROUND FLOOR ALTERNATIVE

FIRST FLOOR

*Plot specific window

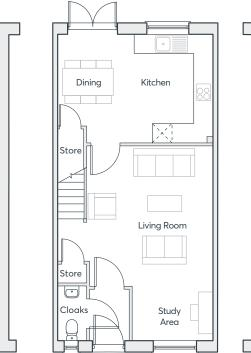


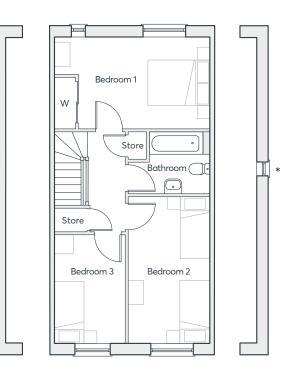
THE FULFORD

- Opening kitchen/dining room with French doors to the rear garden
- Front facing living room with study area
- Main bedroom with fitted wardrobes
- Two further bedrooms
- Family bathroom
- Useful storage to ground and first floor
- Full gas fired central heating
- Double glazing and highperformance insulation throughout
- 10 year New Home warranty
- PV solar panels*

*Please refer to specialist designs for exact locations







*Plot specific window

FIRST FLOOR

THE **FULFORD**

Living Room	4.41m × 4.86m	14'6" × 15'11"
Kitchen	3.40m × 2.78m	11'2" × 9'1"
Dining	3.40m × 2.08m	11'2" × 6'10"
Study Area	1.69m × 2.53m	5'6" × 8'4"
Cloakroom	1.70m × 0.90m	5'7" × 2'11"
Bedroom 1	2.85m × 4.86m	9'4" × 15'11"
Bedroom 2	4.59m × 2.55m	15'1" × 8'4"
Bedroom 3	3.40m × 2.22m	11'2" × 7'3"
Bathroom	1.94m × 2.55m	6'4" × 8'4"

Computer generated images are indicative only. External finishes, materials, layouts, window positions and styles may vary. Room sizes are taken to the widest point in each room wall to wall and a tolerance of +/-5% is allowed. The floor plans are for guidance only and may be subject to change and properties may be "handed" or mirror images of the plans shown. Please check with our Sales Consultant or Selling Agent. SMP 73771/March 2024

THREE **BEDROOM** HOME 1,003 sq. ft.





THE KEA

- Kitchen/dining room with French doors to the garden
- Laundry cupboard for washing machine
- Separate store room off the kitchen
- Downstairs cloakroom
- Master bedroom with built-in wardrobe and en-suite
- Built-in wardrobes to bedroom two
- Fully fitted family bathroom
- Full gas fired central heating
- Double glazing and highperformance insulation throughout
- 10 year New Home warranty

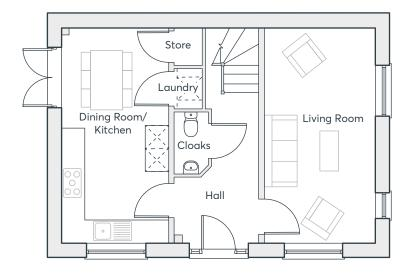


THE KEA

Living Room	5.65m × 2.93m	18'6" × 9'7"
Kitchen	3.08m × 2.79m	10'1" × 9'2"
Dining Area	2.57m × 2.79m	8′5″ × 9′2″
Laundry	1.05m × 0.74m	3'5" × 2'5"
Cloakroom	1.62m × 0.90m	5′4″ × 3′0″
Bedroom 1	4.16m × 2.83m	13'8" × 9'3"
En-suite	1.40m × 2.85m	4'7" × 9'4"
Bedroom 2	3.01m × 2.99m	9'11" × 9'10"
Bedroom 3	2.55m × 3.18m	8'4" × 10'5"
Bathroom	1.88m × 2.00m	6'2" × 6'7"

Computer generated images are indicative only. External finishes, materials, layouts, window positions and styles may vary. Room sizes are taken to the widest point in each room wall to wall and a tolerance of +/-5% is allowed. The floor plans are for guidance only and may be subject to change and properties may be "handed" or mirror images of the plans shown. Please check with our Sales Consultant or Selling Agent. SMP 7377/March 2024





En-Suite W Bedroom 1 Landing Bathroom Bedroom 3 O

GROUND FLOOR

FIRST FLOOR





THE WEBSTER

- Open plan dining/kitchen with integrated appliances and French doors to the garden
- Separate living room
- Downstairs cloakroom
- Laundry cupboard with space for washing machine and dryer
- Master bedroom with en-suite, built-in wardrobe
- Built-in wardrobes to bedroom two
- Fully fitted family bathroom
- Full gas fired central heating
- Double glazing and highperformance insulation throughout
- 10 year New Home warranty

BLYTHE FIELDS STAFFORDSHIRE





Living Room	5.65m × 2.93m	18'6" × 9'7"
Kitchen	3.08m × 2.79m	10'1" × 9'2"
Dining Area	2.57m × 2.79m	8'5" × 9'2"
Laundry	1.05m × 0.74m	3'5" × 2'5"
Cloakroom	1.62m × 0.90m	5'4" × 3'0"
Bedroom 1	4.16m × 2.83m	13'8" × 9'3"
En-suite	1.40m × 2.85m	4′7″ × 9′4″
Bedroom 2	3.01m × 2.99m	9'11" × 9'10"
Bedroom 3	2.55m × 3.18m	8′4″ × 10′5″
Bathroom	1.88m × 2.00m	6'2" × 6'7"

Computer generated images are indicative only. External finishes, materials, layouts, window positions and styles may vary. Room sizes are taken to the widest point in each room wall to wall and a tolerance of +/-5% is allowed. The floor plans are for guidance only and may be subject to change and properties may be "handed" or mirror images of the plans shown. Please check with our Sales Consultant or Selling Agent. SMP 73771/March 2024





En-Suite W Store Bedroom 2 Landing Bedroom 3 Bathroom Bathroom

GROUND FLOOR

FIRST FLOOR

THREE BEDROOM HOME 1,001 sq. ft.

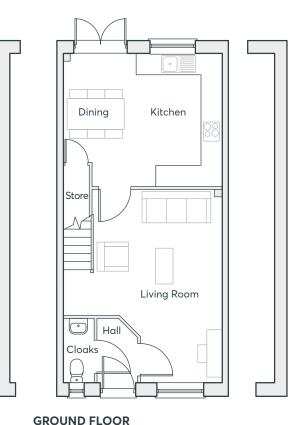


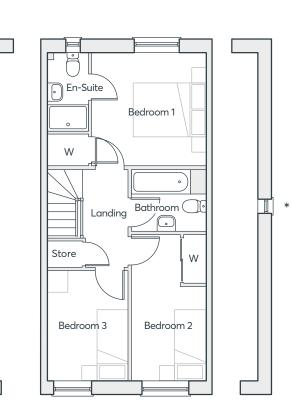
THE MIRIN

- Kitchen/dining room with French doors to the rear garden
- Living room to front
- Downstairs cloakroom
- Understairs storage cupboard
- Master bedroom with en-suite and built-in wardrobe
- Built-in wardrobe to bedroom two
- Fully fitted family bathroom
- Full gas fired central heating
- Double glazing and highperformance insulation throughout
- 10 year New Home warranty

BLYTHE FIELDS STAFFORDSHIRE







THREE

HOME

933 sq. ft.

BEDROOM

THE MIRIN

Living Room	5.57m × 4.57m	18'3" × 15'0"
Kitchen	3.81m × 2.49m	12'6" × 8'2"
Dining Area	3.81m × 2.08m	12'6" × 6'10"
Cloakroom	1.87m × 0.90m	6'2" × 2'11"
Bedroom 1	3.27m × 3.29m	10'9" × 10'9"
En-suite	2.27m × 1.20m	7'5" × 3'11"
Bedroom 2	4.24m × 2.15m	13'11" × 7'1"
Bedroom 3	3.20m × 2.34m	10'6" × 7'8"
Bathroom	1.77m × 2.15m	5′10″ × 7′1″

Computer generated images are indicative only. External finishes, materials, layouts, window positions and styles may vary. Room sizes are taken to the widest point in each room wall to wall and a tolerance of +/-5% is allowed. The floor plans are for guidance only and may be subject to change and properties may be "handed" or mirror images of the plans shown. Please check with our Sales Consultant or Selling Agent. SMP 73771/March 2024



FIRST FLOOR

*Plot specific window



THE HOUGHTON

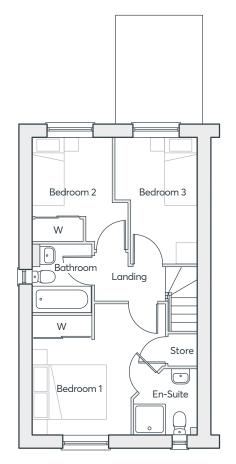
- Front facing living room
- Open plan dining/kitchen with French doors to the garden
- Laundry room and cloakroom off the kitchen
- Under stairs store
- Master bedroom with en-suite and built-in wardrobe
- Built-in wardrobe to bedroom two
- Fully fitted family bathroom
- Full gas fired central heating
- Double glazing and highperformance insulation throughout
- 10 year New Home warranty







*Plot specific window



FIRST FLOOR

THE HOUGHTON

Living Room	4.84m × 3.79m	15'11" × 12'5"
Kitchen	3.64m × 2.45m	11′11″ × 8′0″
Dining Area	3.64m × 2.28m	11'11″ × 7'6″
Laundry	1.84m × 1.81m	6'0" × 5'11"
Cloakroom	1.02m × 1.81m	3′4″ × 5′11″
Bedroom 1	3.77m × 3.81m	12′5″ × 12′6″
En-suite	1.91m × 1.81m	6'3" × 5'11"
Bedroom 2	3.23m × 2.74m	10'7" × 9'0"
Bedroom 3	3.64m × 2.35m	11'11″ × 7'9″
Bathroom	1.97m × 1.70m	6'6" × 5'7"

Computer generated images are indicative only. External finishes, materials, layouts, window positions and styles may vary. Room sizes are taken to the widest point in each room wall to wall and a tolerance of +/-5% is allowed. The floor plans are for guidance only and may be subject to change and properties may be "handed" or mirror images of the plans shown. Please check with our Sales Consultant or Selling Agent. SMP 73771/March 2024

ST. MODWEN HOMES

THREE BEDROOM HOME 932 sq. ft.



THE DALE V1

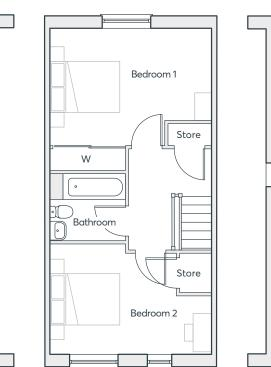
- Front facing kitchen and dining room
- Living room with French doors to the rear garden
- Main bedroom with fitted wardrobes
- A second double bedroom
- Family bathroom
- Useful storage to first floor
- Full gas fired central heating
- Double glazing and highperformance insulation throughout
- 10 year New Home warranty
- PV solar panels*

*Please refer to specialist designs for exact locations

ST.MODWEN

BLYTHE FIELDS STAFFORDSHIRE





*Plot specific window

П

*

FIRST FLOOR

THE DALE V1

Living Room	3.84m × 4.41m	12'7" × 14'6"
Kitchen	2.55m × 2.37m	8'4" × 7'9"
Dining Area	2.43m × 2.37m	8'0" × 7'9"
Cloakroom	1.70m × 0.87m	5′7″ × 2′10″
Bedroom 1	3.89m × 4.41m	12'9" × 14'6"
Bedroom 2	3.00m × 4.41m	9'10" × 14'6"
Bathroom	1.85m × 2.05m	6'1" × 6'9"

Computer generated images are indicative only. External finishes, materials, layouts, window positions and styles may vary. Room sizes are taken to the widest point in each room wall to wall and a tolerance of +/-5% is allowed. The floor plans are for guidance only and may be subject to change and properties may be "handed" or mirror images of the plans shown. Please check with our Sales Consultant or Selling Agent. SMP 73771/March 2024





*

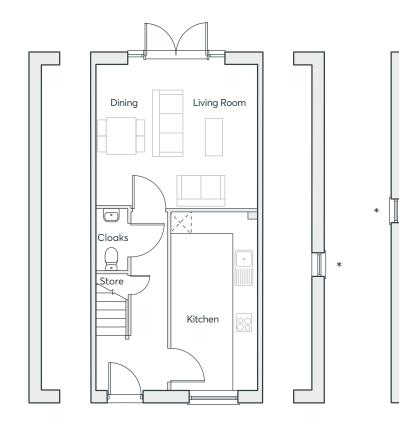


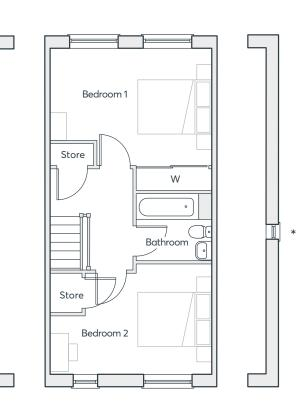
THE ENDON v2

- Front facing fully fitted kitchen
- Living room with French doors to the rear garden
- Main bedroom with fitted wardrobes
- A second double bedroom
- Family bathroom
- Useful storage to first floor
- Full gas fired central heating
- Double glazing and highperformance insulation throughout
- 10 year New Home warranty
- PV solar panels*

*Please refer to specialist designs for exact locations







*Plot specific window

THE ENDON V2

Living Room	3.94m × 3.00m	12'11″ × 9'10″
Kitchen	4.88m × 2.37m	16'0" × 7'9"
Dining Area	3.84m × 1.41m	12'7" × 4'8"
Cloakroom	1.70m × 0.87m	5'7" × 2'10"
Bedroom 1	3.89m × 4.41m	12'9" × 14'6"
Bedroom 2	3.00m × 4.41m	9'10" × 14'6"
Bathroom	1.85m × 2.05m	6'1" × 6'9"

FIRST FLOOR







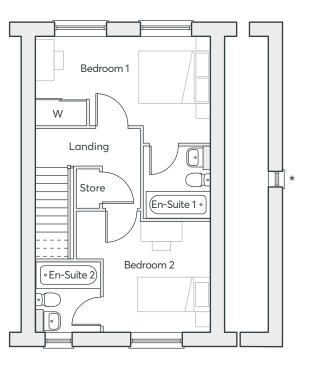


THE WILFRED

- Dining/living room with French doors to rear garden
- Kitchen to front
- Master bedroom with en-suite bathroom and built-in wardrobe
- Second bedroom with en-suite bathroom
- Full gas fired central heating
- Double glazing and high performance Insulation throughout
- 10 year New Home warranty







FIRST FLOOR

*Plot specific window

THE WILFRED

Living Room	2.98m × 2.56m	9'9" × 8'5"
Kitchen	3.58m × 2.48m	11'9" × 8'1"
Dining Area	2.83m × 2.07m	9'3" × 6'10"
Cloakroom	1.05m × 1.50m	3'5" × 4'11"
Bedroom 1	2.81m × 4.64m	9'3" × 15'2"
En-suite 1	1.90m × 1.78m	6'3" × 5'10"
Bedroom 2	3.18m × 2.85m	10′5″ × 9′4″
En-suite 2	1.84m × 1.70m	6'0" × 5'7"

Computer generated images are indicative only. External finishes, materials, layouts, window positions and styles may vary. Room sizes are taken to the widest point in each room wall to wall and a tolerance of +/-5% is allowed. The floor plans are for guidance only and may be subject to change and properties may be "handed" or mirror images of the plans shown. Please check with our Sales Consultant or Selling Agent. SMP 73771/March 2024

ST. MODWEN HOMES

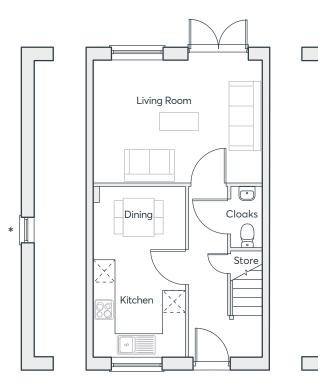




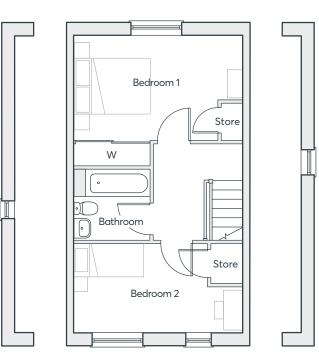
THE NINA

- Living room with French doors to the rear garden
- Kitchen/dining room
- Downstairs cloakroom
- Master bedroom with built-in wardrobe
- Fully fitted family bathroom
- Full gas fired central heating
- Double glazing and high performance Insulation throughout
- 10 year New Home warranty





*Plot specific window



FIRST FLOOR

*

*Plot specific window

THE NINA

Living Room	3.24m × 4.52m	10'7" × 14'10"
Kitchen	2.55m × 2.46m	8′4″ × 8′1″
Dining Area	1.91m × 2.46m	6′3″ × 8′1″
Cloakroom	1.60m × 0.87m	5'3" × 2'10"
Bedroom 1	2.76m × 4.52m	9'1" × 14'10"
Bedroom 2	2.33m × 4.52m	7'8" × 14'10"
Bathroom	1.85m × 2.05m	6'1" × 6'9"

Computer generated images are indicative only. External finishes, materials, layouts, window positions and styles may vary. Room sizes are taken to the widest point in each room wall to wall and a tolerance of +/-5% is allowed. The floor plans are for guidance only and may be subject to change and properties may be "handed" or mirror images of the plans shown. Please check with our Sales Consultant or Selling Agent. SMP 73771/March 2024





*



St. Modwen Homes, Two Devon Way, Longbridge, Birmingham, B31 2TS T: 0121 647 1000 E: sales@stmodwenhomes.co.uk stmodwenhomes.co.uk